
WAZER Compact Waterjet

Learning Labs, Inc. offers a series of project-based learning (PBL) resources to accompany leading prototyping and manufacturing hardware. Users of all skill levels can learn by doing, using orientation materials and step-by-step projects.



Required Materials:

To complete all of the included projects you will need:


- WAZER system
- Water supply
- Computer
- SD card
- Abrasive material
- Waterproof gloves
- Safety glasses
- Material to be cut
- Pliers
- Deburring tool or files


Additional materials may be required for some projects. Projects outlined include:

- Picture Frame
- Hanging the Picture Frame
- Shark Silhouette
- Dead End Sign
- Lion Artwork
- US Flag

• Create Your Own Cut

WAZER







For more information, please contact:

Academic Representative



Technology Education Concepts www.TECedu.com | 800-338-2238 info@TECedu.com

